DATASHEET



Powerful airMAX® ac BaseStation

Model: R5AC-Lite, R5AC-PTP, R5AC-PTMP

airMAX ac Technology for up to 450+ Mbps Throughput

Superior Processing by airMAX Engine with Custom IC

Plug and Play Integration with airMAX ac Antennas



Overview

Ubiquiti Networks has designed the first airMAX® ac radios with high performance and ease of installation in mind. You have the freedom to deploy the Rocket™ ac anywhere in the world, and it allows for a high degree of flexibility in configuring channel bandwidths (subject to local country regulations).

The Rocket ac is available as three models: the Rocket5ac Lite, Rocket5ac PtP, and Rocket5ac PtMP. All three include airMAX ac technology. The Rocket5ac PtP and Rocket5ac PtMP also feature airPrism™ technology to further enhance performance.

Pair the Rocket ac with airMAX ac antennas for optimal performance:

- PtP backhaul Rocket5ac Lite or Rocket5ac PtP with the RocketDish™ ac
- PtMP links Rocket5ac PtMP or Rocket5ac Lite* with the airMAX ac Sector
- * PtMP functionality is available with a firmware upgrade to airOS v7.1 or higher.

Software

*ai*r05°7

Sporting an all-new design for improved usability, airOS® v7 is the revolutionary operating system for Ubiquiti® airMAX ac products.

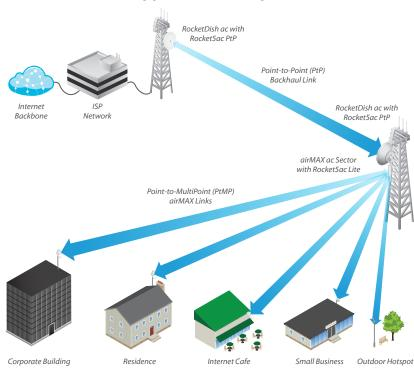
Powerful Wireless Features

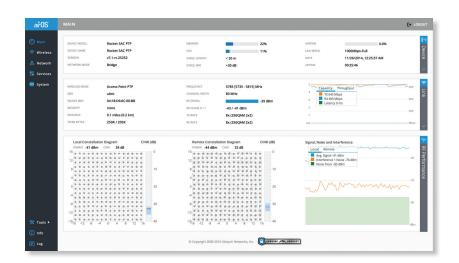
- · airMAX ac Protocol Support
- · Long-Range PtP Link Mode
- · Selectable Channel Width
 - PtP: 10/20/30/40/50/60/80 MHz
 - PtMP: 10/20/30/40 MHz
- Automatic Channel Selection
- TX Power Control: Auto/Manual
- Automatic Distance Selection (ACK Timing)
- Strongest WPA2 Security

Usability Enhancements

- Dynamic Configuration Changes
- Instant Input Validation
- HTML5 Technology
- Optimization for Mobile Devices
- · Detailed Device Statistics
- Diagnostic Tools, including Ethernet Cabling Test, RF Diagnostics, and airView® Spectrum Analyzer

Application Example





Advanced RF Analytics

airMAX ac devices feature a multi-radio architecture to power a revolutionary RF analytics engine.

An independent processor on the PCBA powers a second, dedicated radio, which persistently analyzes the full 5 GHz spectrum and every received symbol to provide you with the most advanced RF analytics in the industry.

Data from the spectrum analysis and RF performance monitoring is displayed on the *Main* tab and airView Spectrum Analyzer.

Real-Time Reporting

The *Main* tab displays the following RF information:

- Persistent RF Error Vector Magnitude (EVM) constellation diagrams
- Carrier to Interference-plus-Noise Ratio (CINR) histograms
- Signal-to-Noise Ratio (SNR) time series plots

Spectral Analysis

airView allows you to identify noise signatures and plan your networks to minimize noise interference. airView performs the following functions:

- Constantly monitors environmental noise
- Collects energy data points in real-time spectral views
- Helps optimize channel selection, network design, and wireless performance

airView runs in the background without disabling the wireless link, so there is no disruption to the network.

In airView, there are three spectral views, each of which represents different data.

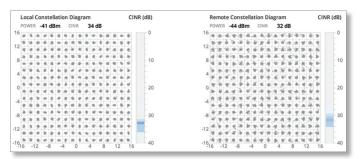
- Waterfall Aggregate energy collected for each frequency
- Waveform Aggregate energy collected
- Ambient Noise Level Background noise energy shown as a function of frequency

Available with a firmware upgrade to airOS v7.1, airView provides powerful spectrum analyzer functionality, eliminating the need to rent or purchase additional equipment for conducting site surveys.

Multi-Radio Architecture



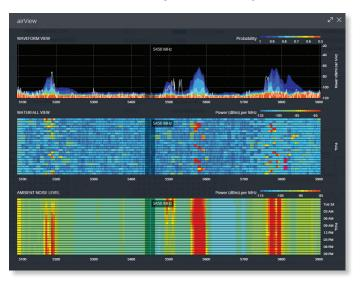
Constellation Diagrams and CINR Histograms



SNR Time Series Plots



Dedicated Spectral Analysis



air CRM

Powerfully scale your business with airCRM™, a suite of WISP applications that help you manage your business. To sign up for the public beta, visit: aircrm.ubnt.com

air CRM Control

Provision, monitor, and manage all devices from a central interface. Enjoy quicker deployments, healthier networks, and faster customer service response times.

Use airCRM Control to perform the following tasks:

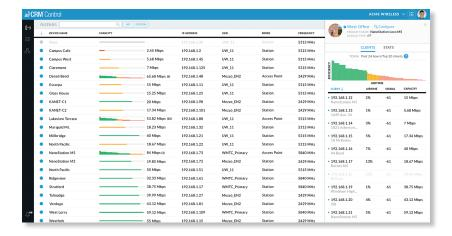
- Upgrade firmware
- Manage passwords
- · Monitor and analyze network traffic
- Manage devices

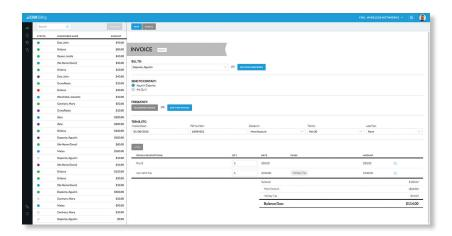
air CRM Billing

A streamlined billing and customer management solution delivers automated invoicing, payment reminders, and credit card processing with Authorize.Net.

Use air CRM Billing to perform the following tasks:

- Create invoices
- Manage accounts
- Enable a customer portal
- · Generate detailed reports





Technology

airMAX ac

Unlike standard Wi-Fi protocol, Ubiquiti's Time Division Multiple Access (TDMA) airMAX ac protocol allows each client to send and receive data using pre-designated time slots scheduled by an intelligent AP controller.

This time slot method eliminates hidden node collisions and maximizes airtime efficiency, so airMAX ac technology provides performance improvements in latency, noise immunity, scalability, and throughput compared to other outdoor systems in its class.

Intelligent QoS Priority assigned to voice/video for seamless streaming.

Scalability High capacity and scalability.

Long Distance Capable of high-speed, carrier-class links.

Superior Performance

The next-generation airMAX ac technology boosts the advantages of our proprietary TDMA protocol.

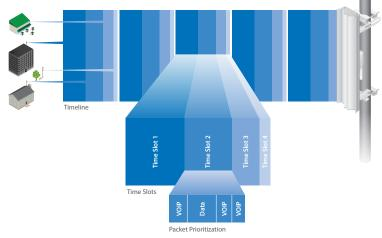
Ubiquiti's airMAX engine with custom IC dramatically improves TDMA latency and network scalability. The custom silicon provides hardware acceleration capabilities to the airMAX scheduler, to support the high data rates and dense modulation used in airMAX ac technology.

Throughput Breakthrough

airMAX ac supports high data rates, which require dense modulation: 256QAM – a significant increase from 64QAM, which is used in airMAX.

With their use of proprietary airMAX ac technology, airMAX ac products supports up to 450+ Mbps real TCP/IP throughput – up to triple the throughput of standard airMAX products.

airMAX ac TDMA Technology

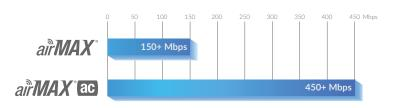


Up to 100 airMAX ac stations can be connected to an airMAX ac Sector; four airMAX ac stations are shown to illustrate the general concept.

airMAX ac Network Scalability



Superior Throughput Performance



Technology

air**PRIS**IA

To enhance airMAX ac performance, Ubiquiti Networks introduces our patented airPrism™ technology, which is featured on the Rocket ac models, R5AC-PTP and R5AC-PTMP.

Improves SNR

High data rates require a high Signal-to-Noise Ratio (SNR), which is challenging to achieve, especially in noisy, high-density areas.

Integrated into Ubiquiti's custom silicon, airPrism technology creates a high SNR by isolating signals within the operating channel and rejecting interference using specialized circuitry, the High-Selectivity Receiver (HSR).

Removes Interference

Depending on the product model and operating mode, available channel widths may include 10, 20, 30, 40, 50, 60, and/or 80 MHz.

Theoretically APs operate on different channels; however, because of the wider channel bandwidths, there can be overlap in spectrum usage.

airPrism technology removes up to an additional 30+ dB of adjacent channel interference through the active filtering design, so an airMAX ac AP with airPrism technology can provide significantly greater performance than a typical AP.

Facilitates AP Co-Location


Co-location is vital in many scenarios. For example, a WISP may have limited tower space, so it must co-locate all APs within that allotted footprint. Shielding and other means can lessen interference but may be impractical.

By deploying airMAX ac APs with airPrism technology, you can co-locate APs and enhance the overall performance of your wireless network.

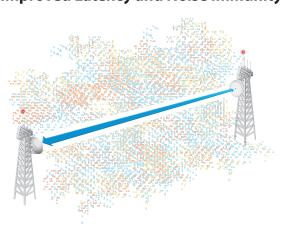
Number of APs	Channel Width
4	80 MHz*
8	40 MHz
16	20 MHz

Supported by R5AC-PTP only.

Active Radio Frequency Filtering



Improved Latency and Noise Immunity



Models

ac ac

Features

5 GHz Frequency Band This unlicensed band of plentiful spectrum works well for long-distance links.

Gigabit Ethernet Deliver high throughput over its wired connection.

Rocket5ac Lite

Launched with PtP functionality, the Rocket5ac Lite adds PtMP functionality with a firmware upgrade to airOS v7.1 or higher.

Passive Power over Ethernet (PoE)

24V Passive PoE functionality is included. Both power and data are carried over a single Ethernet cable to the Rocket ac. Use the included PoE Adapter or an optional PoE switch.

Rocket5ac PtP

Featuring Ubiquiti's innovative airPrism technology, the Rocket5ac PtP is ideal for PtP links in noisy, high-density areas.

Plug and Play Integration Every airMAX antenna has a built-in Rocket mount, so no tools are needed to install the Rocket ac. (airMAX ac antennas are recommended for optimal performance.)

Rocket5ac PtMP

Also featuring airPrism technology, the Rocket5ac PtMP is ideal for PtMP links to airMAX ac CPEs located in crowded RF environments.

Model Comparison Chart

	rudut 🖺	racket D	endat 🖸	
	Rocket5ac Lite	Rocket5ac PtP	Rocket5ac PtMP	
Model Number	R5AC-Lite	R5AC-PTP	R5AC-PTMP	
Frequency	Full-Band 5 GHz	Mid-Band 5 GHz	Mid-Band 5 GHz	
airMAX ac Technology	✓	✓	✓	
airPrism Technology		✓	✓	
Point-to-Point Functionality	✓	✓		
Point-to-MultiPoint Functionality	√ *		\checkmark	
Gigabit Ethernet	✓	✓	✓	
Ubiquiti PoE	✓	✓	✓	
Output Power	27 dBm	27 dBm	27 dBm	
	* Requires firmware airOS v7.1 or higher.			

^{*} Requires firmware airOS v7.1 or higher.

Specifications

	R5AC-Lite Physical / Electrical / Environmental Information	
Dimensions	162 x 84 x 37 mm (6.38 x 3.31 x 1.46")	
Weight	250 g (8.81 oz)	
Enclosure Characteristics	Outdoor UV Stabilized Plastic	
Processor	Atheros MIPS 74Kc, 720 MHz	
Memory	128 MB DDR2 SDRAM, 16 MB NOR FLASH	
Networking Interface	(1) 10/100/1000 Mbps	
RF Connections	(2) RP-SMA (Waterproof)	
LEDs	Power, LAN, (4) Signal Strength	
Max. Power Consumption	8.5W	
Power Supply	24V, 0.5A Gigabit PoE Adapter	
Power Method	Passive PoE (Pairs 4, 5+; 7, 8 Return)	
Supported Voltage Range	20-26VDC	
ESD/EMP Protection	± 24KV Air / Contact	
Operating Temperature	-40 to 80° C (-40 to 176° F)	
Operating Humidity	5 to 95% Noncondensing	
Shock and Vibration	ETSI300-019-1.4	

R5AC-Lite Software Information		
Modes	Access Point, Station	
Services	Web Server, SNMP, SSH Server, Telnet , Ping Watchdog, DHCP, NAT, Bridging, Routing	
Utilities	Antenna Alignment Tool, Discovery Utility, Site Survey, Ping, Traceroute, Speed Test	
Distance Adjustment	Dynamic Ack and Ackless Mode	
Power Adjustment	Software Adjustable UI or CLI	
Security	WPA2 AES Only	
QoS	Supports Packet Level Classification WMM and User Customer Level: High/Medium/Low	
Statistical Reporting	Up Time, Packet Errors, Data Rates, Wireless Distance, Ethernet Link Rate	
Channel Sizes PtP Mode PtMP Mode	10/20/30/40/50/60/80 MHz 10/20/30/40 MHz	
Other	Remote Reset Support, Software Enabled/Disabled, VLAN Support, 256QAM	
Ubiquiti Specific Features	30/50/60 MHz Channels, airMAX ac Mode, Traffic Shaping with Burst Support, Discovery Protocol, Frequency Band Offset, Ackless Mode	

	R5AC-Lite Compliance
Wireless Approvals	FCC, IC, CE
RoHS Compliance	Yes

R5AC-Lite Operating Frequency								
Operating Fr	equency		Worldwide: 5150 - 5875 MHz					
Output Powe	ar			USA: 5725 - 5850 MHz				
output i owe	TX Power Specif	fications		RX Power Specifications				
Modulation	Data Rate	Avg. TX	Tolerance	Modulation	Data Rate	Sensitivity	Tolerance	
	1x BPSK (½)	27 dBm	± 2 dB	airMAX ac	1x BPSK (½)	-96 dBm	± 2 dB	
	2x QPSK (½)	27 dBm	± 2 dB		2x QPSK (1/2)	-95 dBm	± 2 dB	
	2x QPSK (¾)	27 dBm	± 2 dB		2x QPSK (¾)	-92 dBm	± 2 dB	
	4x 16QAM (½)	27 dBm	± 2 dB		4x 16QAM (½)	-90 dBm	± 2 dB	
/X ac	4x 16QAM (¾)	27 dBm	± 2 dB		4x 16QAM (¾)	-86 dBm	± 2 dB	
airMAX ac	6x 64QAM (¾)	27 dBm	± 2 dB		6x 64QAM (¾)	-83 dBm	± 2 dB	
	6x 64QAM (3/4)	26 dBm	± 2 dB		6x 64QAM (¾)	-77 dBm	± 2 dB	
	6x 64QAM (5%)	25 dBm	± 2 dB		6x 64QAM (5%)	-74 dBm	± 2 dB	
	8x 256QAM (¾)	23 dBm	± 2 dB		8x 256QAM (¾)	-69 dBm	± 2 dB	
	8x 256QAM (%)	22 dBm	± 2 dB		8x 256QAM (5%)	-65 dBm	± 2 dB	













Specifications

	R5AC-PTP Physical / Electrical / Environmental Information
Dimensions	198.5 x 86.4 x 44.1 mm (7.82 x 3.40 x 1.74")
Weight	295 g (10.41 oz)
Enclosure Characteristics	Outdoor UV Stabilized Plastic
Processor	Atheros MIPS 74Kc, 720 MHz
Memory	128 MB DDR2 SDRAM, 16 MB NOR FLASH
Networking Interface	(1) 10/100/1000 Mbps
RF Connections	(2) RP-SMA (Waterproof)
LEDs	Power, LAN, (4) Signal Strength
Max. Power Consumption	8.5W
Power Supply	24V, 0.5A Gigabit PoE Adapter
Power Method	Passive PoE (Pairs 4, 5+; 7, 8 Return)
Supported Voltage Range	20-26VDC
ESD/EMP Protection	± 24KV Air / Contact
Operating Temperature	-40 to 80° C (-40 to 176° F)
Operating Humidity	5 to 95% Noncondensing
Shock and Vibration	ETSI300-019-1.4

R5AC-PTP Software Information			
Modes	Access Point, Station, PtP Only		
Services	Web Server, SNMP, SSH Server, Telnet , Ping Watchdog, DHCP, NAT, Bridging, Routing		
Utilities	Antenna Alignment Tool, Discovery Utility, Site Survey, Ping, Traceroute, Speed Test		
Distance Adjustment	Dynamic Ack and Ackless Mode		
Power Adjustment	Software Adjustable UI or CLI		
Security	WPA2 AES Only		
QoS	Supports Packet Level Classification WMM and User Customer Level: High/Medium/Low		
Statistical Reporting	Up Time, Packet Errors, Data Rates, Wireless Distance, Ethernet Link Rate		
Channel Sizes (PtP Mode)	10/20/30/40/50/60/80 MHz		
Other	Remote Reset Support, Software Enabled/Disabled, VLAN Support, 256QAM		
Ubiquiti Specific Features	30/50/60 MHz Channels, airMAX ac Mode, Traffic Shaping with Burst Support, Discovery Protocol, Frequency Band Offset, Ackless Mode		

	R5AC-PTP Compliance
Wireless Approvals	FCC, IC, CE
RoHS Compliance	Yes

R5AC-PTP Operating Frequency								
Operating Frequency			Worldwide: 5470 - 5875 MHz					
Output Powe	ar			USA: 5725 - 5850 MHz				
OutputTowe	TX Power Specif	Gastions			RX Power Speci	Castions	Z/ GDIII	
	1 x Power Specii	lications			KA Power Speci	lications		
Modulation	Data Rate	Avg. TX	Tolerance	Modulation	Data Rate	Sensitivity	Tolerance	
	1x BPSK (½)	27 dBm	± 2 dB		1x BPSK (½)	-96 dBm	± 2 dB	
	2x QPSK (½)	27 dBm	± 2 dB	airMAX ac	2x QPSK (1/2)	-95 dBm	± 2 dB	
	2x QPSK (¾)	27 dBm	± 2 dB		2x QPSK (¾)	-92 dBm	± 2 dB	
	4x 16QAM (1/2)	27 dBm	± 2 dB		4x 16QAM (½)	-90 dBm	± 2 dB	
airMAX ac	4x 16QAM (¾)	27 dBm	± 2 dB		4x 16QAM (¾)	-86 dBm	± 2 dB	
airM/	6x 64QAM (3/3)	27 dBm	± 2 dB		6x 64QAM (¾)	-83 dBm	± 2 dB	
	6x 64QAM (¾)	26 dBm	± 2 dB		6x 64QAM (¾)	-77 dBm	±2dB	
	6x 64QAM (5%)	25 dBm	± 2 dB		6x 64QAM (5%)	-74 dBm	± 2 dB	
	8x 256QAM (¾) 23 dBm ± 2	± 2 dB		8x 256QAM (3/4)	-69 dBm	± 2 dB		
	8x 256QAM (%)	22 dBm	± 2 dB		8x 256QAM (5%)	-65 dBm	± 2 dB	













Specifications

	R5AC-PTMP Physical / Electrical / Environmental Information	
Dimensions 198.5 x 86.4 x 44.1 mm (7.82 x 3.40 x 1.		
Weight	295 g (10.41 oz)	
Enclosure Characteristics	Outdoor UV Stabilized Plastic	
Processor	Atheros MIPS 74Kc, 720 MHz	
Memory	128 MB DDR2 SDRAM, 16 MB NOR FLASH	
Networking Interface	(1) 10/100/1000 Mbps	
RF Connections	(2) RP-SMA (Waterproof)	
LEDs	Power, LAN, (4) Signal Strength, (5) Reserved	
Max. Power Consumption	8.5W	
Power Supply	24V, 0.5A Gigabit PoE Adapter	
Power Method	Passive PoE (Pairs 4, 5+; 7, 8 Return)	
Supported Voltage Range	20-26VDC	
ESD/EMP Protection	± 24KV Air / Contact	
Operating Temperature	-40 to 80° C (-40 to 176° F)	
Operating Humidity	5 to 95% Noncondensing	
Shock and Vibration	ETSI300-019-1.4	

R5AC-PTMP Software Information				
Modes	Access Point, Station, PtMP Only			
Services	Web Server, SNMP, SSH Server, Telnet , Ping Watchdog, DHCP, NAT, Bridging, Routing			
Utilities	Antenna Alignment Tool, Discovery Utility, Site Survey, Ping, Traceroute, Speed Test			
Distance Adjustment	Dynamic Ack and Ackless Mode			
Power Adjustment	Software Adjustable UI or CLI			
Security	WPA2 AES Only			
QoS	Supports Packet Level Classification WMM and User Customer Level: High/Medium/Low			
Statistical Reporting	Up Time, Packet Errors, Data Rates, Wireless Distance, Ethernet Link Rate			
Channel Sizes (PtMP Mode)	10/20/30/40 MHz			
Other	Remote Reset Support, Software Enabled/Disabled, VLAN Support, 256QAM			
Ubiquiti Specific Features	30 MHz Channels, airMAX ac Mode, Traffic Shaping with Burst Support Discovery Protocol, Frequency Band Offset, Ackless Mode			

R5AC-PTMP Compliance							
Wireless Approvals	FCC, IC, CE						
RoHS Compliance	Yes						

R5AC-PTMP Operating Frequency									
Operating Frequency			Worldwide: 5470 - 5875 MHz						
Output Power			USA: 5725 - 5850 MHz						
TX Power Specifications			RX Power Specifications						
Modulation	Data Rate	Avg. TX	Tolerance	Modulation	Data Rate	Sensitivity	Tolerance		
airMAX ac	1x BPSK (½)	27 dBm	± 2 dB	airMAX ac	1x BPSK (½)	-96 dBm	± 2 dB		
	2x QPSK (½)	27 dBm	± 2 dB		2x QPSK (1/2)	-95 dBm	± 2 dB		
	2x QPSK (¾)	27 dBm	± 2 dB		2x QPSK (¾)	-92 dBm	± 2 dB		
	4x 16QAM (1/2)	27 dBm	± 2 dB		4x 16QAM (1/2)	-90 dBm	± 2 dB		
	4x 16QAM (3/4)	27 dBm	± 2 dB		4x 16QAM (¾)	-86 dBm	± 2 dB		
	6x 64QAM (¾)	27 dBm	± 2 dB		6x 64QAM (¾)	-83 dBm	± 2 dB		
	6x 64QAM (3/4)	26 dBm	± 2 dB		6x 64QAM (¾)	-77 dBm	± 2 dB		
	6x 64QAM (5%)	25 dBm	± 2 dB		6x 64QAM (5%)	-74 dBm	± 2 dB		
	8x 256QAM (¾)	23 dBm	± 2 dB		8x 256QAM (3/4)	-69 dBm	± 2 dB		
	8x 256QAM (%)	22 dBm	± 2 dB		8x 256QAM (5%)	-65 dBm	± 2 dB		







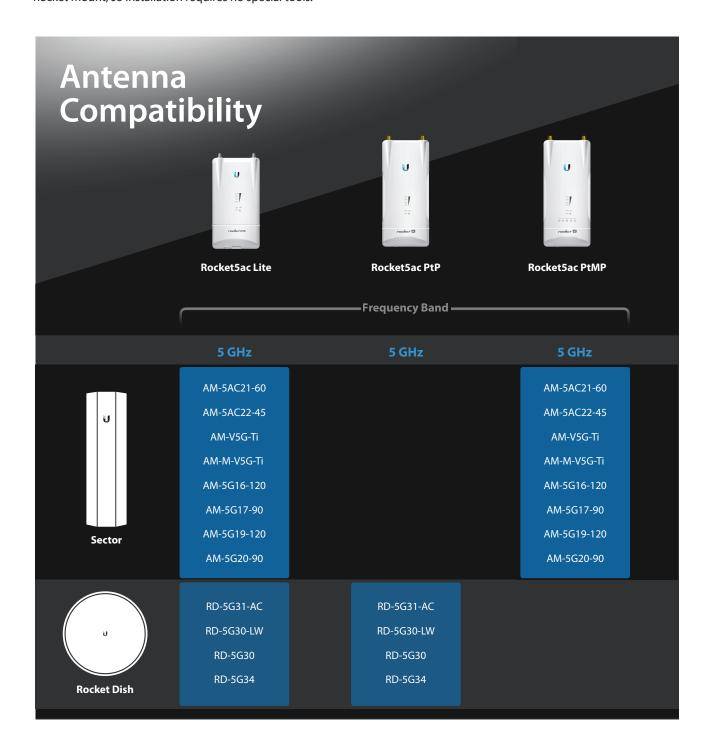






Plug and Play Integration

Rocket radios and airMAX antennas have been designed to seamlessly work together. Every airMAX antenna has a built-in Rocket mount, so installation requires no special tools.



Specifications are subject to change. Ubiquiti products are sold with a limited warranty described at: www.ubnt.com/support/warranty

trademarks are the property of their respective owners.

©2011-2015 Ubiquiti Networks, Inc. All rights reserved. Ubiquiti, Ubiquiti Networks, the Ubiquiti U logo, the Ubiquiti beam logo, airCRM, airMAX, airOS,

